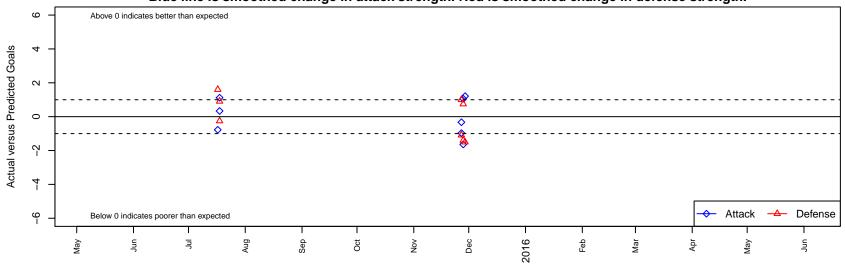
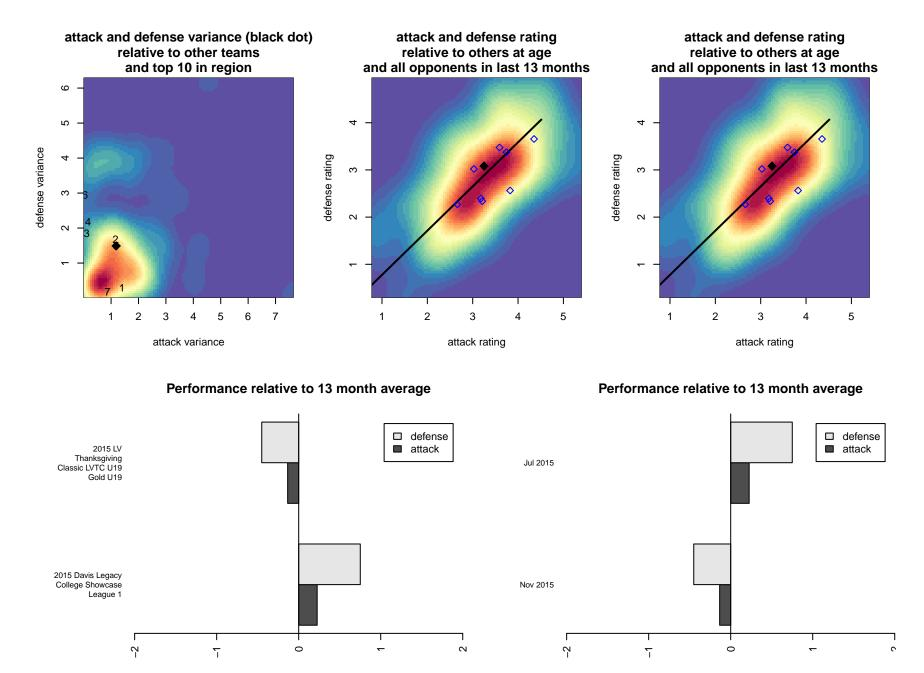
Montclair Clippers Red B96

, CAN B96 total strength=1713 attack=25.79 defense=21.79 alt names used: MONTCLAIRCLIPPERS 96 RED MONTCLAIR CLIPPERS 96 RED (CAN) Venues played: 2015 Davis Legacy College Showcase League 2015 LV Thanksgiving Classic LVTC U19 Gold

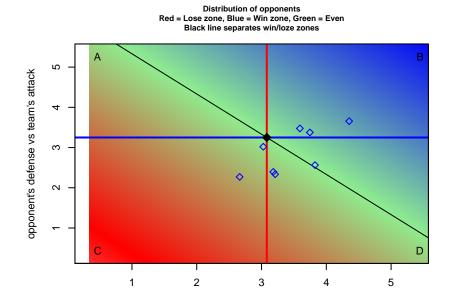
Montclair Clippers Red B96 Dots are actual minus expected GF (blue circles) and GA (red triangles). Blue line is smoothed change in attack strength. Red is smoothed change in defense strength.





average number of goals per game relative to expected

average number of goals per game relative to expected



opponent's attack vs team's defense vlot. A=Neither has attack advantage, B=Opponent has both attack and defense advantage, C=Opponent has both attack and defense disadvantage, D=Both have

date	home		away		venue	pred.home	pred.away
2015–11–29	CA Rush Azul B96	3	Montclair Clippers Red B96	2	2015 LV Thanksgiving Classic LVTC U19 Go	1.50	0.79
2015–11–28	Montclair Clippers Red B96	2	NYSA Gunners Las Vegas B96	1	2015 LV Thanksgiving Classic LVTC U19 Go	0.94	1.75
2015–11–28	Montclair Clippers Red B96	1	Cypress FC Black B96	2	2015 LV Thanksgiving Classic LVTC U19 Go	2.64	0.60
2015–11–27	Worldwide SA B96	3	Montclair Clippers Red B96	1	2015 LV Thanksgiving Classic LVTC U19 Go	1.91	1.97
2015–11–27	Xolos Academy B96	0	Montclair Clippers Red B96	2	2015 LV Thanksgiving Classic LVTC U19 Go	1.00	2.33
2015-07-18	Placer United 98 Black B97	0	Montclair Clippers Red B96	4	2015 Davis Legacy College Showcase Leagu	0.91	2.88
2015-07-18	Montclair Clippers Red B96	2	CAP FC United B98	1	2015 Davis Legacy College Showcase Leagu	1.67	0.75
2015-07-17	Montclair Clippers Red B96	0	Cypress FC Black B97	1	2015 Davis Legacy College Showcase Leagu	0.78	2.60